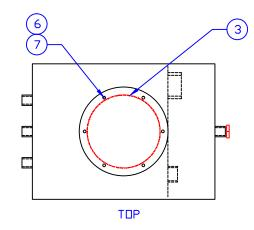
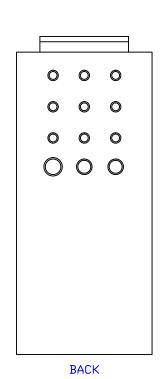
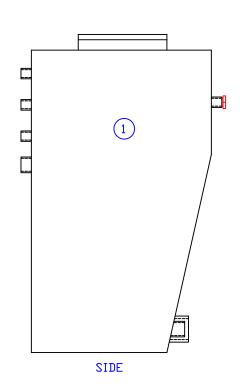
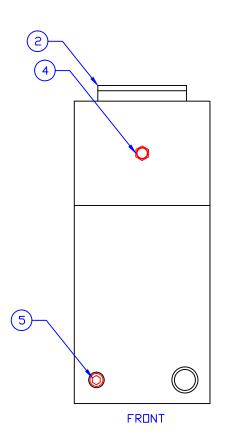
## **CONFIDENTIAL & PROPRIETARY**

CONFIDENTIAL & PROPRIELARY
All data contained in this document is sole property
of DRY SYSTEMS TECHNOLOGIES and is considered
confidential and proprietary.
This document may not be reproduced, released to
third parties, or used for purposes other than for which
it was furnished, without express written consent of
DRY SYSTEMS TECHNOLOGIES.
This document remains property of DRY SYSTEMS
TECHNOLOGIES and must be returned upon request.









ITEM	PART NUMBER	QUAN.	DESCRIPTION
	M387-201-01	1	HYDRAULIC TANK ASSEMBLY, LEFT SIDE
1	M387-201-01W	1	WELDMENT, HYDRAULIC TANK, LEFT SIDE
2	M387-201-08B	1	COVER, HYDRAULIC TANK
3	M387-519-01	1	O-RING
4	M350-556-02	1	WINDOW SIGHT GLASS
5	M511-550-01	1	DRAIN PLUG
6	M515-500-02	6	HEX HEAD CAPSCREW, 1/4-20 X 1, GR8
7	M601-103-01	6	LOCK WASHER, 1/4

TOLERANCES					DRY SYSTEMS	DESCRIPTION		
					טוו פופופוט	HYDRAULIC TANK - LEFT SIDE		
Linear unless noted					TECHNICI OCIEC	SCALE	DATE	DRAWN BY
Machined: $\pm 0.005$			$\vdash$		TECHNOLOGIES	Full	DEC 20 2018	W Fox
Fabricated: ±0.02					10420 RISING COURT	MATERIAL		APPROVED BY
Angular: ±1/2°					WOODRIDGE, IL 60517	DRAWING NO		
Surface finish 125					Phone: 630-427-2051 Fax: 630-427-1036	DIAMING NO	M387-20	1_01
I Sunace unisu 175	DOM:		<del>  </del>		E Mail: ang @dayayatamataah aam	1	ITIOUI - LU	1 - U I