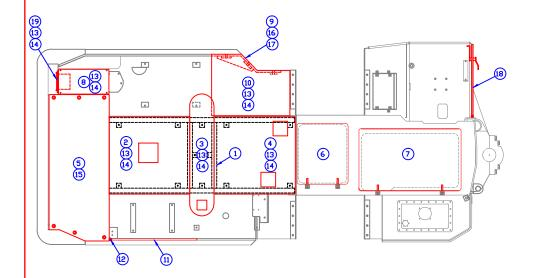
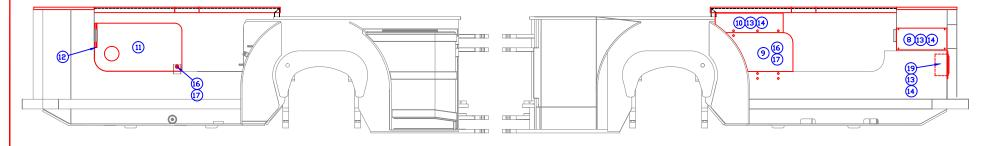
## **CONFIDENTIAL & PROPRIETARY**

All data contained in this document is sole property of DRY SYSTEMS TECHNOLOGIES and is considered confidential and proprietary. This document may not be reproduced, released to third parties, or used for purposes other than for which it was furnished, without express written consent of DRY SYSTEMS TECHNOLOGIES. This document remains property of DRY SYSTEMS TECHNOLOGIES and must be returned upon request.



ITEM	PART NUMBER	QUAN.	DESCRIPTION
1	M350-297-02	1	ENGINE COVER SUPPORT
2	M350-297-03	1	COVER, ENGINE, REAR SN M600000 to M600029
3	M350-297-04	1	COVER, ENGINE, CENTER SN M600000 to M600029
4	M350-297-05	1	COVER, ENGINE, FRONT SN M600000 to M600029
5	M350-257-00	1	RADIATOR TOP PLATE
6	M350-280-00	1	COVER, REAR AXLE SN M600000 to M600029
7	M350-281-00	1	COVER, TRANSMISSION SN M600000 to M600029
8	M350-297-06	1	COVER, FIRE SUPPRESION
9	M350-254-00	1	GUARD, LEFT SIDE
10	M350-297-07	1	COVER, LEFT SIDE GUARD
11	M350-256-01	1	DOOR, AC
12	M350-256-04	1	HINGE PIN, AC DOOR
13	M509-528-01	24	CAPSCREW, HEX HEAD 1/2-13 X 1 GR8
14	M600-110-01	24	LOCKWASHER, 1/2
15	M515-500-19	6	FLAT HEAD SOCKET CAPSCREW 3/4-10 X 2 1/2 GR8
16	M515-500-15	6	CAPSCREW, HEX HEAD 3/4-10 X 1 1/2 GR8
17	M515-530-04	6	LOCKWASHER, 3/4
18	M350-253-00	1	DOOR, OPERATORS CAB
19	M350-296-01	1	PTO HOUSING, REAR

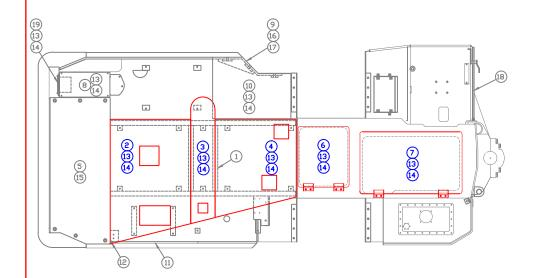


TOLERANCES					DRY SYSTEMS	DESCRIPTION			NO REQ'D	
Linear unless noted						DOOR	& COVER INSTAL	LATION	1	an the second
						SCALE	DATE	DRAWN BY		
Machined: $\pm 0.005$					TECHNOLOGIES	Full	July 27 2015	W Fox		• • • • • • • • • • • • •
Fabricated: ±0.02					10420 RISING COURT	MATERIAL		APPROVED BY		and the second second
Angular: $\pm 1/2^{\circ}$					WOODRIDGE, IL 60517	DRAWING NO				Contract Contra
· · · · ·					Phone: 630-427-2051 Fax: 630-427-1036	Directing no	M350-29	7-01		
Surface finish 125	REV	DATE N	AME	DESCRIPTION	E-Mail: eng@drysystemstech.com		111000-23			

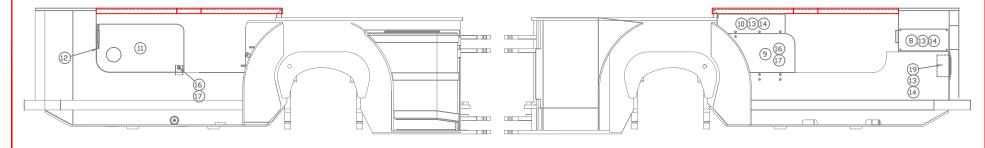
## **SECTION 4-04 1 of 2**

## **CONFIDENTIAL & PROPRIETARY**

All data contained in this document is sole property of DRY SYSTEMS TECHNOLOGIES and is considered confidential and proprietary. This document may not be reproduced, released to third parties, or used for purposes other than for which it was furnished, without express written consent of DRY SYSTEMS TECHNOLOGIES. This document remains property of DRY SYSTEMS TECHNOLOGIES and must be returned upon request.



ITEM	PART NUMBER	QUAN.	DESCRIPTION
1	M350-297-02	1	ENGINE COVER SUPPORT
2	M350-297-03A	1	COVER, ENGINE, REAR SN M600030 and U
3	M350-297-04A	1	COVER, ENGINE, CENTER SN M600030 and U
4	M350-297-05A	1	COVER, ENGINE, FRONT SN M600030 and U
5	M350-257-00	1	RADIATOR TOP PLATE
6	M350-280-00A	1	COVER, REAR AXLE SN M600030 and U
7	M350-281-00A	1	COVER, TRANSMISSION SN M600030 and U
8	M350-297-06	1	COVER, FIRE SUPPRESION
9	M350-254-00	1	GUARD, LEFT SIDE
10	M350-297-07	1	COVER, LEFT SIDE GUARD
11	M350-256-01	1	DOOR, AC
12	M350-256-04	1	HINGE PIN, AC DOOR
13	M509-528-01	37	CAPSCREW, HEX HEAD 1/2-13 X 1 GR8
14	M600-110-01	37	LOCKWASHER, 1/2
15	M515-500-19	6	FLAT HEAD SOCKET CAPSCREW 3/4-10 X 2 1/2 GR
16	M515-500-15	6	CAPSCREW, HEX HEAD 3/4-10 X 1 1/2 GR8
17	M515-530-04	6	LOCKWASHER, 3/4
18	M350-253-00	1	DOOR, OPERATORS CAB
19	M350-296-01	1	PTO HOUSING, REAR



TOLERANCES					I NDV GVGTEMG		DESCRIPTION NEW STYLE COVERS			
Linear unless noted						NEW S	TYLE COVERS		1	
Machined: +0.005					TECHNOLOGIES		DATE	DRAWN BY		
						Full	Sept 14 2016	W Fox		
Fabricated: ±0.02					10420 RISING COURT	MATERIAL		APPROVED BY		1997 - 1997 - 1997 - 1997 - 1997 - 1997 - 1997 - 1997 - 1997 - 1997 - 1997 - 1997 - 1997 - 1997 - 1997 - 1997 -
Angular: $\pm 1/2^{\circ}$					WOODRIDGE, IL 60517	DRAWING NO				1.1.1
· ·					Phone: 630-427-2051 Fax: 630-427-1036	DIVINING NO	M350-29	7_01		
Surface finish 125	REV	DATE	NAME	DESCRIPTION	E-Mail: eng@drysystemstech.com		11000-LJ			

## SECTION 4-04 2 of 2